















## ISM MATERIAL INCOMING STATION

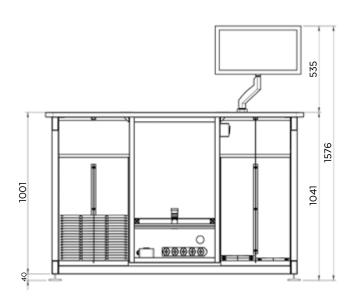


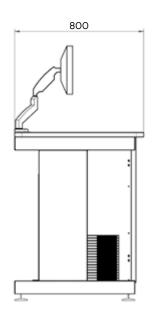
- Optimized process for incoming material
- Identification of all common barcodes using a high-resolution camera
- Automatic printing of an individual label
- Immediately available inventory, also in ERP
- Automatic saving of material images
- Connection to other systems (ERP, MES, etc.) via the ISM server possible
- All-in-one delivery (incl. table, 18 MP camera, PC with installed software, monitor, keyboard, mouse and und barcode printer)

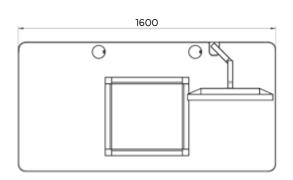


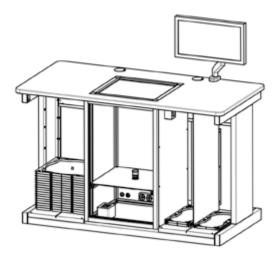
## **SPECIFICATIONS**

|                                     | ISM Material Incoming Station     |
|-------------------------------------|-----------------------------------|
| Weight (empty)                      | 100 kg                            |
| Dimensions (width × depth × height) | 1,600 × 800 × 1,100 mm            |
| Power consumption                   | 100 - 240 V, I <sub>max</sub> 5 A |
| Operating system                    | Win 10                            |









JUKI Automation Systems GmbH Neuburger Str. 41, 90451 Nuremberg, Germany

phone: +49 911 93 62 66 0 fax: +49 911 93 62 66 26 email: info@juki-smt.com

